



Cat nr AE00164

Product performance

Product Datasheet

Mouse Monoclonal Antibody, clone CR2/1952 to:

CD21, EBV receptor

CD_antigen: CD21; Complement receptor type 2; Epstein-Barr virus receptor; EBV receptor; C3DR; CD21; CR; CR2; CVID7; SLEB9

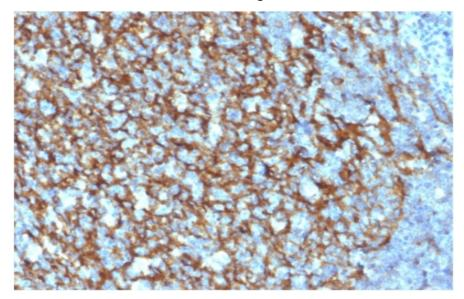
Plasma membrane, cell surface
CR2 1380 P20023
IHC, PA WEHI-231, tonsil
85
By Protein G from bioreactor concentrate 200ug IgG/ml in PBS, 0.05% BSA, 0.05% azide (20ug or 100ug) 1mg IgG/ml in PBS (100ug or contact us for quotation) 20ug 100ug Mouse IgG1, kappa Human Recombinant fragment around aa 44-196 of human CD21 protein (exact sequence is proprietary) Extracellular domain around aa 44-196
Extracential domain around aa 44-190
Avoid repeated freeze/thaw cycles. For long term storage, keep small aliquots at -20C or -80C and keep one aliquot at 4C for daily experimentations. Azide will preserve antibody at 4C for 6-12 months, when kept away from direct sun light.
Integrity warranted for 24 months after purchase when handled and stored according to instructions, see below.
This product is only warranted for the specifications as described in this product sheet and only when the product is handled and stored according to instructions. User should validate this antibody in the application and tissue/cell type as required, after confirmation of integrity upon receipt is obtained by reproducing the performance as described below. Should such confirmation not be attempted, any warranty is void. In case of non-conformance, user needs to contact us immediately for replacement or refund.
This product is for in vitro research use only. Any other applications, such as diagnostics or therapeutics, or in vivo experiments, and the validation of this product therein, are solely at the responsibility of the buyer/user.

see next pages

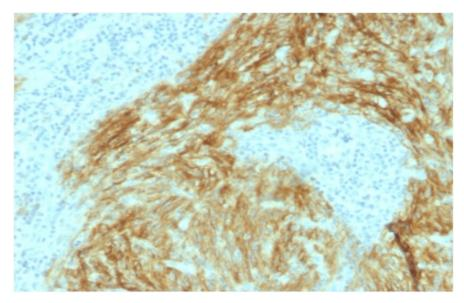
Product data:

ImmunoHistoChemistry (IHC):

This product shows pericellular staining in human tonsil sections and in follicular dendritic cell carcinoma sections. Recommended concentration: 1-3 ug/ml




Formaldehyde-fixed, paraffin-embedded human tonsil stained with CD21 Mouse Monoclonal Antibody AE00164 at 1-2ug/ml for 30 minutes at RT. Epitope retrieval: Boiling at pH6 for 10-20 min followed by 20 min cooling. DAB staining by HRP polymer.



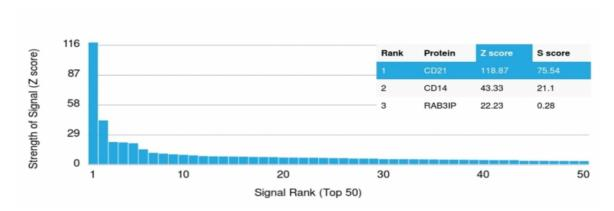
Formaldehyde-fixed, paraffin-embedded human follicular dendritic cell carcinoma stained with CD21 Mouse Monoclonal Antibody AE00164 at 1-2ug/ml for 30 minutes at RT. Epitope retrieval: Boiling at pH6 for 10-20 min followed by 20 min cooling. DAB staining by HRP polymer.

SDS-PAGE Analysis of Purified CD21 Mouse Monoclonal Antibody AE00164. Confirmation of Purity and Integrity of Antibody.



Integrity of the purified antibody AE00164 under non-reduced and reduced conditions, showing intact IgG at around 150kDa (NR) and intact heavy and light chains at 50kDa and 25kDa resp. (R).

Specificity and selectivity of AE00164 to CD21 were tested against >19,000 full-length human proteins on a human protein array. A protein BLAST search against H. sapiens revealed no closely related other proteins.



Cross-reactivity assessment of CD21 Mouse Monoclonal Antibody AE00164 (1ug/ml) on CDI's Protein Array containing more than 19,000 full-length human proteins.

The Z-score represents the strength of a signal that an antibody (through a fluorophore-tagged secondary reagent) produces when binding to a particular protein on the array. Z-scores are in units of standard deviations (SD's) above the mean value of all signals generated on that array. When Z-scores are arranged in descending order, the difference between two successive values will be the S-score for the first. Thus, the S-score represents the relative specificity of the antibody to its intended target. An antibody is considered specific to its intended target, when it has an S-score of at least 2.5. For example, if an antibody binds to intended protein X with a Z-score of 43 and to the cross-reacting protein Y with a next Z-score of 14, then the S-score for the antibody to intended target X equals 29 (43-14).